Unipoint Controller

Honeywell





The Unipoint, a simple DIN rail mounted controller

Unipoint DIN Controller



Typical Applications

- Small and medium integrated systems
- Custom control cabinets and panelsUnmanned equipment rooms
- Unmanned equipment roor
 Boiler houses
- Boller houses
 HVAC systems
- Analyser houses
- Car parks
- Crane cabs
- Laboratories

User Friendly

- Ultra-clear backlit display
- System status codes
- Built-in audiovisual alarms
- Intuitive menu system
- Simple pushbutton operation
- Remote accept, reset and inhibit inputs

Easy to Install

- TS35 ('top hat') DIN rail mounting
- Removable terminal connectors
- · Easy access to all terminals
- · Additional units clip together

Comprehensive Operation

- 3 wire mV bridge, 2 and 3-wire 4-20mA inputs
- DC operation
- 3 x alarm relays
- 1 x system fault relay
- · Field inhibit input (mA versions)

Flexible Operation

- Fully user programmable scale, units and calibration
- Relays configurable as energised, de-energised, latching or non-latching, alarm relay on/off delay
- Compatible with a wide range of gas detectors

The Unipoint is a simple DIN rail mounted controller offering integrators a flexible and low cost solution to incorporate flammable, toxic or Oxygen gas detection into their control systems.

Unipoint can be easily installed into any plastic or metal enclosure for use indoor or outdoors and even in potentially explosive atmospheres. With the addition of one of the Honeywell Analytic's range of flammable, toxic or Oxygen detectors, systems may be configured to monitor gases in a wide range of applications from car parks and boiler houses to analyser shelters or crane cabs in offshore facilities.



Two versions of Unipoint are available; one for mV bridge, catalytic bead type, flammable gas detector and the other for any 2 or 3 wire 4-20mA type gas detector. Each Unipoint is easily installed onto the DIN rail via a special socket (provided) that also interconnects power to adjacent units. With removable terminal connectors, individual Unipoint controllers can be easily changed without disturbing other devices.

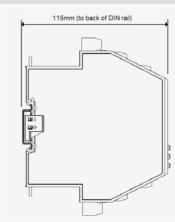
By clipping together multiple Unipoints small to medium sized monitoring solutions can be realised. Each unit includes built-in audiovisual alarms, three programmable alarm relays and a fault relay. Gas concentration and system status is displayed on the backlit LCD and each controller is fully user programmable via an intuitive, push button operated menu system. Configuration menus can be password protected to prevent unauthorised access. In addition remote inputs allow accept, reset and inhibit of alarms without the need to open the enclosure that the Unipoint is mounted in.

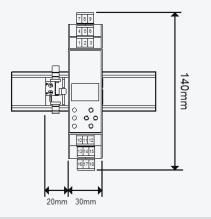
Unipoint's uncomplicated design makes it ideal for applications where a simple method of integrating gas detectors into a 3rd party control system is required or as part of a small standalone gas detection solution. All Honeywell Analytics gas detectors and third party detectors may be used with Unipoint subject to overall power requirements.

Installation Details

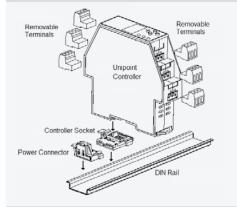


Dimensions





Installation





Terminal Detail

	1	+		
	2	S	Detector	
	3	-		
	2 3 4 5 6	NO		
۱ <u> </u>	5	С	Fault	
	6	NC		
	7	R	Reset	
	8		Inhibit	
	9	С	Common	
	10	NO		
	11	С	Alarm 1	
	12	NC		
	13	NO		
	14	С	Alarm 2	
	15	NC		
	16	NO		
	17	С	Alarm 3	
	18	NC		

Max number of controllers on one power rail

Detector type	Max number of controllers
3-wire mV	8
2-wire mA	8
3-wire mA	4

wiring of power rail in parallel allows larger systems to be constructed

Electrical

Type of Detector	Output to Detector	Recommended Detector
2-wire 4-20mA	Controller Input (18-32VDC)-1.5VDC*, 30mA (max) Sense resistor 33 Ohms	Signalpoint or Sensepoint Toxic and Oxygen
3-wire 4-20mA source	Controller Input (18-32 VDC)-1.5VDC*, 0.5A (max) Sense resistor 33 Ohms	Sensepoint XCD
3-wire mV bridge	2.4-8.6V, 200mA constant current. Max cable loop resistance 28 Ohms.	Signalpoint or Sensepoint Flammable

*The detector supply voltage is 1.5Vdc less than the supply to the controller

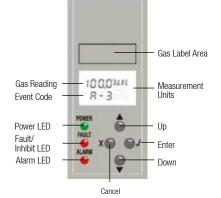
Controller Power Consumption

Unipoint Version	Controller Status	Relays		Power
		Fault	Alarm	
	Normal operation, no faults, no alarms. Zero cable resistance	Energised	De-energised	2.4W ¹
mV	Normal operation, no faults, no alarms. Max loop cable resistance (28 ohms)	Energised	De-energised	3.6W ¹
	All alarms, no faults. Max cable resistance (28 ohms)	Energised	Energised	4.8W ¹
	Normal operation, no faults, no alarms. Inclusive of 2-wire signal loop current	Energised	De-energised	1.8W ²
mA	All alarms, no faults. Inclusive of 2-wire signal loop current	Energised	Energised	3.0W ²

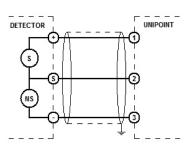
¹ includes power to detector ² excludes power to 3 wire mA detector. All controllers with default configuration.

Technical Summary

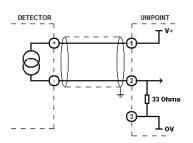




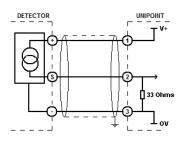
Detector Wiring Schematics



3 wire mV (e.g. Signalpoint and Sensepoint Flammable)



2 wire mA (e.g. Signalpoint and Sensepoint Toxic and Oxygen)



3 wire mA (e.g Sensepoint XCD all versions)

General Specification							
Use	The Unipoint controller provides integrators with a flexible and low cost solution to the many applications requiring flammable, toxic or Oxygen gas detection to be incorporated into their control systems. Unipoint is designed to use industry standard DIN rail allowing it to be easily installed into many different types of plastic or metal, indoor or outdoor, hazardous or non-hazardous area enclosures. It is designed for use with any mV flammable gas detector as well as any 2 or 3 wire 4-20mA gas detector (subject to overall power requirements).						
User Interface			-				
Operation	Two pushbuttons for n system. Four buttons f	ormal ope or user pr	ration of reset ogrammable fi	ting alarms and unctions via intu	l initiating uitive mer	self diagnostic test of nu	
Backlit Display	Units of measure, digit	al gas rea	iding and even	t code			
Other Indication	Ultra-bright steady / fla In-built audible alarm (ashing LEI 63db at 0	Os subject to c .3 meters	ondition; alarm	(red), pov	ver (green), fault (amber).	
Termination	Easily accessible plug in screw type terminals. Terminals accept maximum wire diameter 1.5mm ² (16 AWG)				um wire diameter		
Environmental							
IP Rating	Indoor, IP3x, to BS EN	60529.19	92 (controller	to be installed i	in suitable	e enclosure)	
Weight	225g (7.94oz) - Contro				in oundable		
Operating Temp Range	-10°C to +55°C / 14°F		(Performance	approval -10°C	to +40°	C / 14°F to 104°F)	
Operating Humidity Range	10 to 90% RH (non cor					, , , , , , , , , , , , , , , , , , , ,	
Operating Pressure Range	90-110kPa	0,					
Storage	-25°C to +60°C / -13°	°F to +140)°F, 20 to 80%	RH (non conder	nsing)		
Inputs	, , , , , , , , , , , , , , , , , , , ,						
Supply	Nominal 24VDC (18-32VDC). Max power mV = $4.8W$ (including power to detector), mA= $3.0W$ (excluding power to 3 wire detector)						
Detector Type	3 wire mV bridge e.g. Sensepoint or Signalpoint flammable gas detectors		2 wire, 4-20mA, loop powered e.g. Sensepoint or Signalpoint toxic or Oxygen gas detectors		3 wire, 4-20mA, source output e.g. Sensepoint XCD flammable, toxic and Oxygen gas detectors		
Detector Supply	2.4-8.6V, 200mA constant current. Maximum loop resistance: 28 Ohms					Input (18-32VDC)-1.5VDC, 0.5A max	
Outputs							
Relays	Alarm 1	Alarm 2	2	Alarm 3		Fault	
Rating	SPCO / 3A, 240VAC / 28VDC (non inductive load)		3A, C / 28VDC luctive load)	SPCO / 3A, 240VAC / 28 (non inductive		SPCO / 3A, 240VAC / 28VDC (non inductive load)	
Default Setting	Non-latching Normally de-energised Energise on alarm Factory setting 10% FSD	Non-late Normall de-ener Energise Factory 25% FS	y gised e on alarm setting	Latching Normally de-energised Energise on alarm Factory setting 50% FSD		Non-latching Normally energised De-energise on fault / power loss	
User Configurable Options	Latching / non-latching Energised / de-energised Alarm trip point Rising / falling Alarm on / off delay (0 to 900 seconds)	hing non-late ed / Energise gised de-energ rip point Alarm tri falling Rising / i n / off delay Alarm or		Latching / non-latching Energised / de-energised Alarm trip point Rising / falling Alarm on / off delay (0 to 900 seconds)		Latching / non-latching Energised / de-energised	
Approvals							
EMC/RFI	EN50270						
Electrical Safety	EN61010, UL61010b						
Performance	ATEX measuring function EN60079-29-1 SIRA10ATEX8243X						
Other	CE, TUV						

Ordering Information





Ordering Information

Controllers	
Unipoint Controller (mV input version)	2306B2000
Unipoint Controller (mA input version)	2306B1000
Spares	
Unipoint Terminal Block Plug (x2)	2306B3010
Unipoint DIN rail socket kit	2306B3020
Unipoint power connector kit	2306B3030

Required controller type reference:

Detector	Gas Type	No. Wires	Controller Required
Signalpoint	Flammable	3	mV
	Toxic	2	mA
Sensepoint	Flammable	3	mV
	Toxic	2	mA
Sensepoint XCD	Flammable	3	mA
	Toxic	3	mA

Standard Supply	Each Unipoint controller is supplied complete with DIN rail socket, power connector, gas type stickers and instruction manual.
Shipping Details	Shipping carton dimensions: H197mm (7.8") x W275mm (10.8") x D36mm (1.4") Approximate weight: 420g (14.8oz)



Our Product Range







Fixed Gas Monitoring

Honeywell Analytics offers a wide range of fixed gas detection solutions for a diverse array of industries and applications including: Commercial properties, industrial applications, semiconductor manufacturers, energy plants and petrochemical sites.

- Detection of flammable, oxygen and toxic gases (including exotics)
- Innovative use of 4 core sensing technologies – paper tape, electrochemical cell, catalytic bead and infrared
- Capability to detect down to Parts Per Billion (ppb) or Percent by Volume (%v/v)
- Sost effective regulatory compliance solutions

Portable Gas Monitoring

When it comes to personal protection from gas hazards, Honeywell Analytics has a wide range of reliable solutions ideally suited for use in confined or enclosed spaces. These include:

- Detection of flammable, oxygen and toxic gases
- Single gas personal monitors worn by the individual
- Multi-gas portable gas monitors used for confined space entry and regulatory compliance
- Multi-gas transportable monitors used for temporary protection of area during site construction and maintenance activities

Technical Services

At Honeywell Analytics, we believe in the value of great service and customer care. Our key commitment is providing complete and total customer satisfaction. Here are just a few of the services we can offer:

- » Full technical support
- Expert team on hand to answer questions and queries
- Fully equipped workshops to ensure quick turnaround on repairs
- » Comprehensive service engineer network
- » Training on product use and maintenance
- » Mobile calibration service
- Customised programmes of preventative/corrective maintenance
- » Extended warranties on products

Find out more

www.honeywellanalytics.com

Contact Honeywell Analytics:

Europe, Middle East, Africa, India

Life Safety Distribution AG Weiherallee 11a CH-8610 Uster Switzerland Tel: +41 (0)44 943 4300 Fax: +41 (0)44 943 4398 gasdetection@honeywell.com

Technical Services

EMEAI: HAexpert@honeywell.com US: ha.us.service@honeywell.com AP: ha.ap.service@honeywell.com

www.honeywell.com

Please Note:

While every effort has been made to ensure accuracy in this publication, no responsibility can be accepted for errors or omissions. Data may change, as well as legislation, and you are strongly advised to obtain copies of the most recently issued regulations, standards, and guidelines. This publication is not intended to form the basis of a contract.

H_Unipoint_DS0344_V4_EMEAI 05/11 © 2011 Honeywell Analytics

Americas

Honeywell Analytics Inc. 405 Barclay Blvd. Lincolnshire, IL 60069 USA Tel: +1 847 955 8200 Toll free: +1 800 538 0363 Fax: +1 847 955 8210 detectgas@honeywell.com

Asia Pacific

Honeywell Analytics Asia Pacific #508, Kolon Science Valley (I) 187-10 Guro-Dong, Guro-Gu Seoul, 152-050 Korea Tel: +82 (0)2 6909 0300 Fax: +82 (0)2 2025 0329 analytics.ap@honeywell.com

